



OKLAHOMA HORSE RACING COMMISSION AUDIT REPORT OF GAMING OPERATIONS WILL ROGERS DOWNS AND REMINGTON PARK

Contract Audit

July 2023

Cindy Byrd, CPA
State Auditor & Inspector

OKLAHOMA HORSE RACING COMMISSION AUDIT REPORT OF GAMING OPERATIONS WILL ROGERS DOWNS AND REMINGTON PARK JULY 2023



Cindy Byrd, CPA | State Auditor & Inspector

2300 N. Lincoln Blvd., Room 123, Oklahoma City, OK 73105 | 405.521.3495 | www.sai.ok.gov

August 15, 2023

TO THE MEMBERS OF THE OKLAHOMA HORSE RACING COMMISSION

Transmitted herewith is the Audit Report of Gaming Operations for Will Rogers Downs and Remington Park for the month of July 2023. The report is the result of our monitoring and data accumulation in accordance with the State Auditor and Inspector's contract with the Oklahoma Horse Racing Commission (OHRC) and Title 3A of the Oklahoma Statutes for Gaming.

The goal of the State Auditor and Inspector is to promote accountability and fiscal integrity in state and local government. Maintaining our independence as we provide this service to the taxpayers of Oklahoma is of utmost importance.

We wish to take this opportunity to express our appreciation for the assistance and cooperation extended to our Office during our engagement.

Sincerely,

CINDY BYRD, CPA

OKLAHOMA STATE AUDITOR & INSPECTOR

TABLE OF CONTENTS

	PAGE
STATE AUDITOR AND INSPECTOR LETTER	4
TOTAL GAMING REVENUE	5
COMPARISON OF PRIOR MONTH AND PRIOR YEAR	6
YEAR TO DATE GAMING TOTALS	7
WILL ROGERS DOWNS REVENUE	8
REMINGTON PARK REVENUE	9
PRIOR TWEI VE MONTH GRAPH	10



Cindy Byrd, CPA | State Auditor & Inspector

2300 N. Lincoln Blvd., Room 123, Oklahoma City, OK 73105 | 405.521.3495 | www.sai.ok.gov

TO THE MEMBERS OF THE OKLAHOMA HORSE RACING COMMISSION

We performed an audit in accordance with the OHRC Gaming Contract and Title 3A of the Oklahoma Statutes for Gaming. The information presented in this report is derived from gaming data obtained from the gaming vendors and licensees located at Will Rogers Downs and Remington Park for the month of July 2023.

Because our procedures do not constitute an audit conducted in accordance with generally accepted auditing standards, we do not express such an opinion on the information. This report relates only to this information and does not extend to any financial statements of the racetracks or racinos.

In planning and performing these procedures, we considered the internal control structure of the gaming departments; however, our procedures were substantially less in scope than the procedures we would have applied if we had been engaged to express an opinion on the internal controls. Accordingly, we do not express an opinion on their internal control structure.

Sincerely,

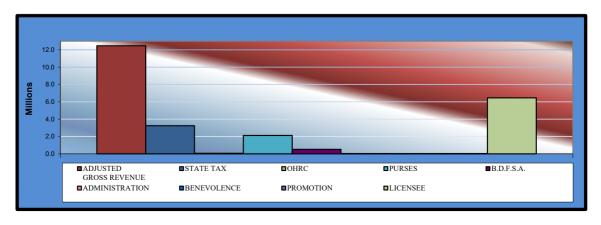
CINDY BYRD, CPA

OKLAHOMA STATE AUDITOR & INSPECTOR

August 15, 2023

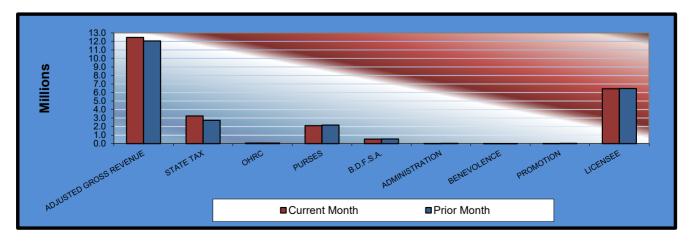
Gaming at Oklahoma Horse Racing Tracks Will Rogers Downs and Remington Park Total Gaming Revenue July 2023

		WILL ROGERS	REMINGTON
	<u>TOTAL</u>	DOWNS	PARK
Gaming Days This Month	62	31	31
Adjusted Gross Revenue	<u>\$12,466,735.06</u>	\$1,800,684.40	\$10,666,050.66
State Tax			
General Revenue Fund	389,119.03	21,608.21	367,510.82
Education Reform	2,853,539.56	158,460.23	2,695,079.33
Oklahoma Horse Racing Commission	62,333.66	9,003.42	53,330.24
Purse Fund			
<u>Purses</u>			
Thoroughbred	1,108,531.98	233,031.07	875,500.91
Quarterhorse	903,412.67	213,343.95	690,068.72
Paint & Appaloosa	107,992.23	23,704.88	84,287.35
Breeding Development Fund			
Special Account			
Thoroughbred	213,012.83	28,124.44	184,888.39
Quarterhorse	285,977.64	21,696.00	264,281.64
Paint & Appaloosa	24,162.24	2,410.67	21,751.57
<u>Administration</u>			
Thoroughbred	13,554.31	2,678.52	10,875.79
Quarterhorse	12,198.88	2,410.67	9,788.21
Paint & Appaloosa	1,355.43	267.85	1,087.58
Benevolence			
Thoroughbred	6,777.16	1,339.26	5,437.90
Quarterhorse	6,099.44	1,205.33	4,894.11
Paint & Appaloosa	677.72	133.93	543.79
<u>Promotions</u>			
Thoroughbred	13,554.31	2,678.52	10,875.79
Quarterhorse	12,198.88	2,410.67	9,788.21
Paint & Appaloosa	1,355.43	267.85	1,087.58
Licensee	\$6,450,881.66	\$1,075,908.93	\$5,374,972.73



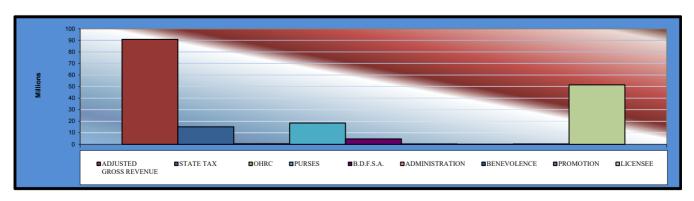
Gaming at Oklahoma Horse Racing Tracks Will Rogers Downs and Remington Park Comparison of Prior Month and Prior Year July 2023

	TOTAL	PRIOR MONTH	% CHANGE	July 2022	% CHANGE
Gaming Days	62	60	3.33%	62	0.00%
Adjusted Gross Revenue	\$12,466,735.06	\$12,053,832.32	3.43%	\$12,604,925.15	-1.10%
State Tax					
General Revenue Fund	389,119.03	328,657.21	18.40%	382,793.82	1.65%
Education Reform	2,853,539.56	2,410,152.87	18.40%	2,807,154.61	1.65%
Oklahoma Horse Racing					
Commission	62,333.66	60,269.16	3.43%	63,024.62	-1.10%
Purse Fund					
<u>Purses</u>					
Thoroughbred	1,108,531.98	1,136,405.11	-2.45%	1,138,759.14	-2.65%
Quarterhorse	903,412.67	923,835.91	-2.21%	927,733.19	-2.62%
Paint & Appaloosa	107,992.23	110,609.48	-2.37%	110,923.52	-2.64%
Breeding Development Fund					
Special Account					
Thoroughbred	213,012.83	219,998.15	-3.18%	219,044.03	-2.75%
Quarterhorse	285,977.64	296,927.04	-3.69%	294,289.66	-2.82%
Paint & Appaloosa	24,162.24	25,030.85	-3.47%	24,856.80	-2.79%
<u>Administration</u>					
Thoroughbred	13,554.31	13,911.84	-2.57%	13,926.18	-2.67%
Quarterhorse	12,198.88	12,520.64	-2.57%	12,533.57	-2.67%
Paint & Appaloosa	1,355.43	1,391.18	-2.57%	1,392.63	-2.67%
<u>Benevolence</u>					
Thoroughbred	6,777.16	6,955.91	-2.57%	6,963.10	-2.67%
Quarterhorse	6,099.44	6,260.32	-2.57%	6,266.78	-2.67%
Paint & Appaloosa	677.72	695.60	-2.57%	696.30	-2.67%
<u>Promotions</u>					
Thoroughbred	13,554.31	13,911.84	-2.57%	13,926.18	-2.67%
Quarterhorse	12,198.88	12,520.64	-2.57%	12,533.57	-2.67%
Paint & Appaloosa	1,355.43	1,391.18	-2.57%	1,392.63	-2.67%
Licensee	\$6,450,881.66	\$6,472,387.39	-0.33%	\$6,566,714.82	-1.76%



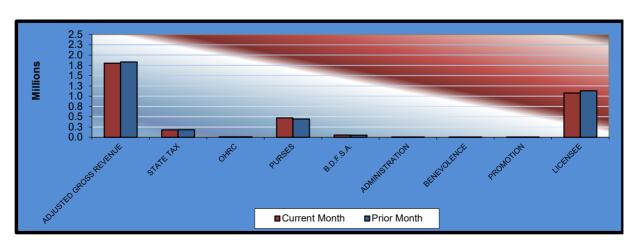
Gaming at Oklahoma Horse Racing Tracks Will Rogers Downs and Remington Park Year to Date Gaming Totals Comparison July 2023

	WILL	DEMINISTON	2022	2022	0/
	ROGERS DOWNS	REMINGTON PARK	2023 TOTAL	2022 TOTAL	% CHANGE
Gaming Days This Year	212	212	424	424	0.00%
3 ,					
Adjusted Gross Revenue	\$12,892,950.66	\$77,921,549.78	\$90,814,500.44	\$89,108,653.98	1.91%
State Tax					
General Revenue Fund	154,715.40	1,665,175.80	1,819,891.20	1,759,702.57	3.42%
Education Reform	1,134,579.66	12,211,289.13	13,345,868.79	12,904,485.71	3.42%
Oklahoma Horse Racing Commission	64,464.76	389,607.74	454,072.50	445,543.26	1.91%
Purse Fund					
<u>Purses</u>					
Thoroughbred	1,451,008.98	8,206,776.21	9,657,785.19	9,519,604.82	1.45%
Quarterhorse	1,328,423.75	6,468,570.82	7,796,994.57	7,687,237.66	1.43%
Paint & Appaloosa	147,602.66	790,093.39	937,696.05	924,356.85	1.44%
Breeding Development Fund					
Special Account					
Thoroughbred	175,121.77	1,733,108.02	1,908,229.79	1,879,648.19	1.52%
Quarterhorse	135,093.94	2,477,324.99	2,612,418.93	2,572,090.05	1.57%
Paint & Appaloosa	15,010.43	203,895.05	218,905.48	215,568.48	1.55%
<u>Administration</u>					
Thoroughbred	16,678.28	101,947.54	118,625.82	116,915.42	1.46%
Quarterhorse	15,010.43	91,752.77	106,763.20	105,223.89	1.46%
Paint & Appaloosa	1,667.82	10,194.74	11,862.56	11,691.54	1.46%
Benevolence					
Thoroughbred	8,339.12	50,973.76	59,312.88	58,457.71	1.46%
Quarterhorse	7,505.21	45,876.39	53,381.60	52,611.94	1.46%
Paint & Appaloosa	833.92	5,097.38	5,931.30	5,845.77	1.46%
<u>Promotions</u>					
Thoroughbred	16,678.28	101,947.54	118,625.82	116,915.42	1.46%
Quarterhorse	15,010.43	91,752.77	106,763.20	105,223.89	1.46%
Paint & Appaloosa	1,667.82	10,194.74	11,862.56	11,691.54	1.46%
Licensee	\$8,203,538.00	\$43,265,971.00	\$51,469,509.00	\$50,615,839.27	1.69%



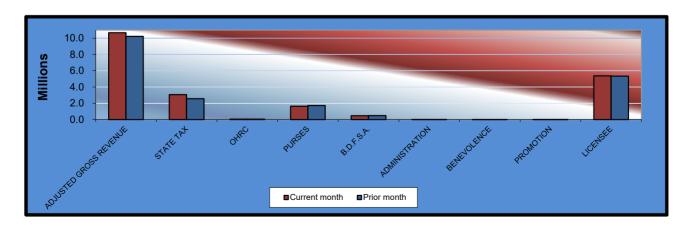
Gaming at Oklahoma Horse Racing Tracks Will Rogers Downs and Remington Park Will Rogers Downs Revenue July 2023

Will Rogers Downs	CURRENT MONTH	PRIOR MONTH	% <u>CHANGE</u>	July 2022	% CHANGE
Gaming Days	31	30	3.33%	31	0.00%
Adjusted Gross Revenue	\$1,800,684.40	\$1,830,986.70	-1.65%	\$1,830,757.23	-1.64%
State Tax		04.074.04	4.0-04		4 0 404
General Revenue Fund Education Reform	21,608.21 158,460.23	21,971.84 161,126.83	-1.65% -1.65%	21,969.09 161,106.63	-1.64% -1.64%
Oklahoma Horse Racing					
Commission	9,003.42	9,154.94	-1.66%	9,153.78	-1.64%
Purse Fund					
<u>Purses</u>					
Thoroughbred	233,031.07	220,885.40	5.50%	236,922.87	-1.64%
Quarterhorse	213,343.95	202,224.39	5.50%	216,906.97	-1.64%
Paint & Appaloosa	23,704.88	22,469.38	5.50%	24,100.76	-1.64%
Breeding Development Fund					
Special Account					
Thoroughbred	28,124.44	26,658.58	5.50%	28,594.14	-1.64%
Quarterhorse	21,696.00	20,565.19	5.50%	22,058.34	-1.64%
Paint & Appaloosa	2,410.67	2,285.02	5.50%	2,450.93	-1.64%
<u>Administration</u>					
Thoroughbred	2,678.52	2,538.92	5.50%	2,723.25	-1.64%
Quarterhorse	2,410.67	2,285.02	5.50%	2,450.93	-1.64%
Paint & Appaloosa	267.85	253.89	5.50%	272.33	-1.65%
<u>Benevolence</u>					
Thoroughbred	1,339.26	1,269.45	5.50%	1,361.63	-1.64%
Quarterhorse	1,205.33	1,142.51	5.50%	1,225.46	-1.64%
Paint & Appaloosa	133.93	126.95	5.50%	136.16	-1.64%
<u>Promotions</u>					
Thoroughbred	2,678.52	2,538.92	5.50%	2,723.25	-1.64%
Quarterhorse	2,410.67	2,285.02	5.50%	2,450.93	-1.64%
Paint & Appaloosa	267.85	253.89	5.50%	272.33	-1.65%
Licensee	\$1,075,908.93	\$1,130,950.56	-4.87%	\$1,093,877.45	-1.64%



Gaming at Oklahoma Horse Racing Tracks Will Rogers Downs and Remington Park Remington Park Revenue July 2023

Remington Park Gaming Days	CURRENT MONTH 31	PRIOR MONTH 30	% <u>CHANGE</u> 3.33%	July <u>2022</u> 31	% <u>CHANGE</u> 0.00%
Carring Bayo	01	00	0.0070	01	0.0070
Adjusted Gross Revenue	\$ 10,666,050.66 \$	10,222,845.62	4.34%	\$10,774,167.92	-1.00%
State Tax General Revenue Fund Education Reform	367,510.82 2,695,079.33	306,685.37 2,249,026.04	19.83% 19.83%	360,824.73 2,646,047.98	1.85% 1.85%
Oklahoma Horse Racing Commission	53,330.24	51,114.22	4.34%	53,870.84	-1.00%
Purse Fund					
Purses					
Thoroughbred	875,500.91	915,519.71	-4.37%	901,836.27	-2.92%
Quarterhorse	690,068.72	721,611.52	-4.37%	710,826.22	-2.92%
Paint & Appaloosa	84,287.35	88,140.10	-4.37%	86,822.76	-2.92%
Breeding Development Fund					
Special Account					
Thoroughbred	184,888.39	193,339.57	-4.37%	190,449.89	-2.92%
Quarterhorse	264,281.64	276,361.85	-4.37%	272,231.32	-2.92%
Paint & Appaloosa	21,751.57	22,745.83	-4.37%	22,405.87	-2.92%
<u>Administration</u>					
Thoroughbred	10,875.79	11,372.92	-4.37%	11,202.93	-2.92%
Quarterhorse	9,788.21	10,235.62	-4.37%	10,082.64	-2.92%
Paint & Appaloosa	1,087.58	1,137.29	-4.37%	1,120.30	-2.92%
Benevolence	5 407.00	5 000 10	4.070/	5 004 47	0.000/
Thoroughbred	5,437.90	5,686.46	-4.37%	5,601.47	-2.92%
Quarterhorse	4,894.11	5,117.81	-4.37%	5,041.32	-2.92%
Paint & Appaloosa	543.79	568.65	-4.37%	560.14	-2.92%
<u>Promotions</u> Thoroughbred	10,875.79	11,372.92	-4.37%	11,202.93	-2.92%
Quarterhorse	9,788.21	10,235.62	-4.37% -4.37%	10,082.64	-2.92% -2.92%
Paint & Appaloosa	1,087.58	1,137.29	-4.37 % -4.37%	1,120.30	-2.92% -2.92%
ι απτα πρραίουσα	1,007.00	1,101.29	- 7.01 /0	1,120.30	-2.02/0
Licensee	\$5,374,972.73	\$5,341,436.83	0.63%	\$5,472,837.37	-1.79%



Gaming at Oklahoma Horse Racing Tracks Will Rogers Downs and Remington Park Prior Twelve Month Graph July 2023

